

AQUAMATIC® V46 SERIES STAINLESS STEEL CONTROL VALVES

HIGH-FLOW VALVES FOR CORROSION-RESISTANT APPLICATIONS





FEATURES/BENEFITS

Unique Y-pattern design with large seat opening and high lift disc permits higher flow rates at lower pressure loss than other comparable valves

All components can be serviced while the valve is in-line

Separate flow and control chambers permit positive closing without springs

Pre-formed, stress-relieved diaphragm minimizes fatigue, maximizes valve responsiveness and diaphragm lifetime Durable stainless steel [CF8M] corrosion-resistant alloy, all metal internal parts machined from 316 stainless steel alloy

Diaphragm acts as an actuator, eliminating the need for electric or pneumatic actuators

Adaptable to a wide variety of control devices

OPTIONS

Spring-assist closed Normally Closed[†]

Spring-assist open Seal and diaphragm materials for special

Limit stop for flow control applications[†]

Position indicator

Available in threaded or flanged end configurations

TYPICAL APPLICATIONS

Bottling Plants Ozone Generators

Chemical Injection Paper and Pulp Process

Condensate Polishers Water Systems

Corrosive Liquid Handling Reverse Osmosis Equipment

Steam Sterilization

Certified by IAPMO R&T to NSF/ANSI 61 and

® NSF/ANSI 372 for lead free compliance.

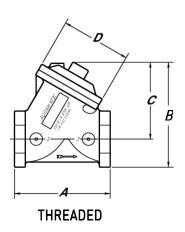
Deionizers

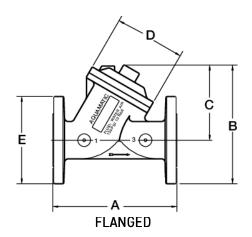
Laundry Equipment

DIMENSIONS

MODEL #	ENDS	PIPE SIZE	Cv*	WEIGHT (STANDARD VALVE)	DIMENSIONS (APPROXIMATE)				
MUDEL #					A	В	С	D	Е
V46C	Threaded	1"	14	4 lbs (1.8 kg)	3.75" (95 mm)	4.45" (113 mm)	3.21" (82 mm)	2.75" (70 mm)	-
V46E	Threaded	1-1/2"	33	7 lbs (3.1 kg)	4.75" (121 mm)	5.00" (127 mm)	3.50" (89 mm)	3.50" (89 mm)	-
V46F	Threaded	2"	54	15 lbs (6.8 kg)	6.62" (168 mm)	7.28" (185 mm)	5.34" (136 mm)	4.84" (123 mm)	-
V46C	Flanged	1"	14	6 lbs (2.7 kg)	5.50" (140 mm)	5.49" (139 mm)	3.36" (85 mm)	2.75" (70 mm)	4.25" (108 mm)
V46E	Flanged	1-1/2"	33	10 lbs (4.5 kg)	6.50" (165 mm)	6.45" (164 mm)	3.95" (100 mm)	3.50" (89 mm)	5.00" (127 mm)
V46F	Flanged	2"	54	18 lbs (8.2 kg)	8.50" (216 mm)	8.16" (207 mm)	5.16" (131 mm)	4.84" (123 mm)	6.00" (152 mm)

^{*}Cv is the flow rate in gallons per minute of water at 60°F and 1 psid pressure drop. Liters per minute = Gal/Min x 3.78



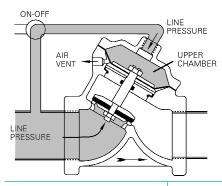


PRINCIPLES OF OPERATION

DRIP-TIGHT CLOSING

Closure is obtained by directing line pressure or equivalent independent pressure into the upper chamber. This pressure on the large diaphragm area causes the valve disc to seal against the seat.

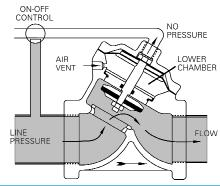
VALVE CLOSED



FULL OPEN OPERATION

When the closing pressure in the upper chamber is relieved by venting the pilot line, the valve opens positively, by line pressure on the disc.

VALVE OPEN



OPERATING SPECIFICATIONS	THREADED VALVE	FLANGED VALVES		
Maximum Working Pressure	250 psi (17 bar)	150 psi (10.3 bar)		
Temperature	Standard: 150°F (65°C) Maximum: 250°F (120°C) [†]	Standard: 150°F (65°C) Maximum: 250°F (120°C) †		
Pipe Sizes	1", 1 ½ ", and 2" threaded (NPT)	1", 1 ½ ", and 2" flanged (ASTM)		

†IAPMO R&T NSF/ANSI 61 and NSF/ANSI 372 certifications are limited to restrictions below. Other options were not tested for certification:

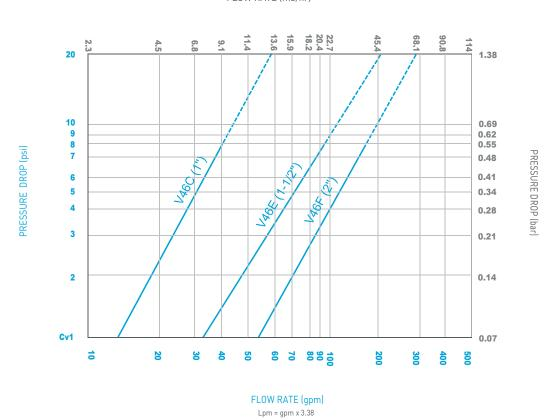
Cold water applications below 73°F [23°C].

Normally Open valves.

Buna-N seal material (seal option #0).

PERFORMANCE DATA

FLOW RATE (m3/hr)



Maximum Intermittent Flow

Maximum Continuous Flow



16605 West Victor Rd. New Berlin, WI 53151

P: 262-326-0100 | www.aq-matic.com | techsupport@aq-matic.com

© 2016 AQ Matic Valve and Controls Company, Inc. All rights reserved.

All AQ Matic trademarks and logos are owned by AQ Matic or its affiliates. All other registered and unregistered trademarks and logos are the property of their respective owners. Because we are continuously improving our products and services, AQ Matic reserves the right to change specifications without prior notice. AQ Matic is an equal opportunity employer.